

EUSIPA Market Report on structured investment products 03/2015



Contents

Highlights 2
Quarterly overview
Exchange turnover 5
Outstanding volume
Number of new listings on exchange $\hdots, 7$
Number of exchanged listed products8
Appendix



1. Highlights

Exchange Turnover: Increasing Turnover (Year-to-Year)

In the third quarter of 2015 the overall exchange turnover decreased to 34.67 bn EUR which is a minus of 10% compared to the previous quarter (where it stood at 38.59 bn EUR). On a year-to-year basis the turnover increased by 32%. Leverage Products accounted in Q3 2015 for a turnover of 25.67 bn EUR with an increase of 50% (on a year-to-year basis) and investment products for 9.01 bn EUR, which is a minus of 2% compared to the equivalent last year quarter.

Outstanding Volume: Decreasing Volume

The Q3 2015 figures for the Austrian, German¹ and Swiss² markets show volumes falling by 13% to 220 bn EUR, measured on a year- to-year basis, and also a decrease of 21% compared to the preceding quarter Q2 2015. The volume in leverage products, which is overall rather small compared to the volume of investment products, is 48% lower than in the equivalent quarter Q3 2014.

Number of New Listings: Increasing Numbers

Compared to the second quarter of 2015 the number of new listings between July and September 2015 increased by 15% to a total of 933'963 products. Whereas 81% of all new listed products were issued in the leveraged product segment, investment products obtain a share of 19%. For leverage products the number of new listings increased by 65% on a year-to-year basis and increased by 19 % compared to the previous quarter. As for investment products, the number of new listings also increased strongly by 29%, measured on a year-to-year basis.

Number of Products: Increasing Numbers

At the end of September 2015 a total of 1'412'383 products were listed in EUSIPA member countries. This is an increase of 1% compared to the second quarter of 2015 (where the number stood at 1'409'416). Measured on a year-to-year basis the number of listed investment products accounted for an increase of 21%. Leverage products saw an increase of 16% for the same quarter comparison.

¹ The German figures are sourced in from the 16 issuers assembled under the roof of Deutsche Derivate Verband (DDV) and entail assets from the sales of listed note-based structured retail products to customers based in Germany. The 16 issuers cover more than 90% of the German market in these products.

² The Swiss figures are sourced in from the Swiss National Bank and represent all assets in listed note-based structured retail products held in Swiss depots of issuers domiciled in Switzerland. The figures include therefore, to a small extent, also assets from product sales of these issuers outside Switzerland. The Swiss National Bank has extended the circle of the reportable institutions for the statistics of the securities held in bank's client deposits. The survey group consists now also of institutions with a special field of business. In case of such institutions with a special field of business and especially for deposits which are stored centrally there are only securities included that are not already stored at another reportable bank and reported by it.



2. Quarterly overview (Q3/2015)

	Austria	France	Germany	Italy	Netherlands	Sweden	Switzerland*	EUSIPA
Exchange Turnover (Mio. EUR)								
1 Investment Products	93	63	5'644	772	21	106	2'307	9'005
11 Capital Protected	n/a	0	224	n/a	n/a	n/a	104	328
12 Yield-Enhancement	n/a	30	2'599	n/a	9	n/a	795	3'432
13 Participation	n/a	34	2'759	n/a	12	n/a	1'370	4'174
199 Various	n/a	0	62	n/a	n/a	n/a	38	100
2 Leverage Products	14	1'725	6'640	8'264	2'354	4'124	2'546	25'666
21 Without Knock-Out	1	436	1'977	n/a	n/a	52	n/a	2'467
22 With Knock-Out	12	724	3'236	n/a	2'352	1'757	n/a	8'082
23 Constant Leverage	n/a	565	1'426	n/a	2	2'266	n/a	4'259
Various	n/a	n/a	n/a	n/a	n/a	49	n/a	49
Total	107	1'788	12'284	9'036	2'375	4'230	4'853	34'672
Total change - Δ in % to Q3/14		22	20	55	16	132	0	32
Total change - Δ in % to Q2/1	5*** -24	- 14	-7	5	2	28	-46	-10
Outstanding Volume (Mio. EUR)								
1 Investment Products	10'338	n/a	61'791	n/a	n/a	n/a	138'845	210'974
11 Capital Protected	n/a	n/a	30'928	n/a	n/a	n/a	41'609	n/a
12 Yield-Enhancement	n/a	n/a	6'680	n/a	n/a	n/a	49'792	n/a
13 Participation	n/a	n/a	17'837	n/a	n/a	n/a	45273	n/a
199 Various	n/a	n/a	6'346	n/a	n/a	n/a	2'171	n/a
2 Leverage Products	62	n/a	1'497	n/a	n/a	n/a	7'579 [†]	9'138
21 Without Knock-Out	n/a	n/a	642	n/a	n/a	n/a	n/a	n/a
22 With Knock-Out	n/a	n/a	564	n/a	n/a	n/a	n/a	n/a
23 Constant Leverage	n/a	n/a	291	n/a	n/a	n/a	n/a	n/a
Various	n/a	n/a	n/a	n/a	n/a	n/a	n/a	n/a
Total	10'400	n/a	63'288	n/a	n/a	n/a	146'424	220'112
Total change - ∆ in % to Q3/14		n/a	-17	n/a	n/a	n/a	-11	-13
Total change - Δ in % to Q2/1	5*** -5	n/a	-5	n/a	n/a	n/a	-27	-21

* Please note that the product category 'Investment Products with Reference Entities' exists only in Switzerland. Values for this category are therefore shown as 'Various Investment Products'.

Source: Country Associations, Derivative Partners

** Field indicates per cent change between Q3/2015 and equivalent last year quarter Q3/2014.

*** Field indicates per cent change between reporting quarter Q3/2015 and previous quarter Q2/2015.

+ As a result of the significant deviation from the previous report, the accurateness of the numbers is currently being investigated by the Swiss National Bank.



2. Quarterly overview (Q3/2015)

	Austria	France	Germany	Italy	Netherlands	Sweden	Switzerland*	EUSIPA
lumber of New Listings on Exchange			·					
Investment Products	142	484	175'651	116	16	123	1'928	178'460
11 Capital Protected	n/a	n/a	43	n/a	n/a	n/a	34	77
12 Yield-Enhancement	n/a	481	134'186	n/a	n/a	n/a	1'756	136'423
13 Participation	n/a	3	89'219	n/a	16	n/a	115	89'353
199 Various	n/a	n/a	83	n/a	n/a	n/a	23	106
Leverage Products	898	36'671	691'733	966	11'126	6'019	8'090	755'503
21 Without Knock-Out	144	6'941	148'124	n/a	n/a	2'886	n/a	158'095
22 With Knock-Out	754	29'680	543'468	n/a	11'109	3'058	n/a	588'069
23 Constant Leverage	n/a	50	141	n/a	17	56	n/a	264
Various	n/a	n/a	n/a	n/a	n/a	19	n/a	19
Total	1'040	37'155	867'384	1'082	11'142	6'142	10'018	933'963
Total change - Δ in % to Q3/14**	11	26	57	-25	n/a	123	3	57
Total change - Δ in % to Q2/15***	-34	18	15	-49	34	2	5	15
lumber of Exchange Listed Products								
Investment Products	1'995	1'496	573'275	1'226	177	5'037	12'019	595'225
11 Capital Protected	n/a	n/a	2'494	n/a	n/a	n/a	805	3'299
12 Yield-Enhancement	n/a	1'320	277'839	n/a	96	n/a	8'608	287'863
13 Participation	n/a	175	291'784	n/a	81	n/a	2'111	294'151
199 Various	n/a	n/a	1'158	n/a	n/a	n/a	495	1'653.00
Leverage Products	4'217	26'752	735'351	4'554	14'432	9'646	22'206	817'158
21 Without Knock-Out	1'692	11'576	398'259	n/a	10	4'441	n/a	415'978
22 With Knock-Out	2'525	14'819	333'222	n/a	14'358	3'614	n/a	368'538
23 Constant Leverage	n/a	357	3'870	n/a	64	1'364	n/a	5'655
Various	n/a	n/a	n/a	n/a	n/a	227	n/a	227
Total	6'212	28'248	1'308'626	5'780	14'609	14'683	34'225	1'412'383
Total change - Δ in % to Q3/14**	1	8	18	13	n/a	16	1	18
Total change - Δ in % to Q2/15***	-5	-6	0	-3	84	8	-3	1

* Please note that the product category 'Investment Products with Reference Entities' exists only in Switzerland. Values for this category are therefore shown as 'Various Investment Products'.

Source: Country Associations, Derivative Partners

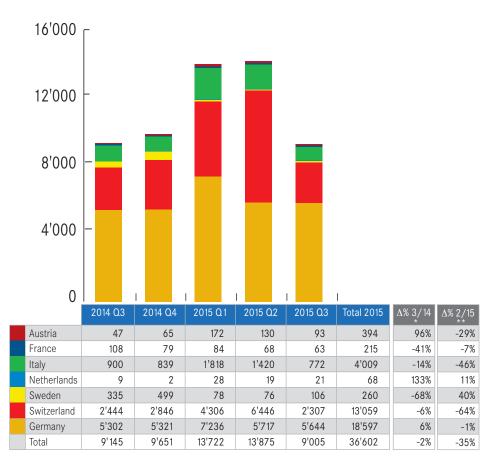
** Field indicates per cent change between Q3/2015 and equivalent last year quarter Q3/2014.

*** Field indicates per cent change between reporting quarter Q3/2015 and previous quarter Q2/2015.

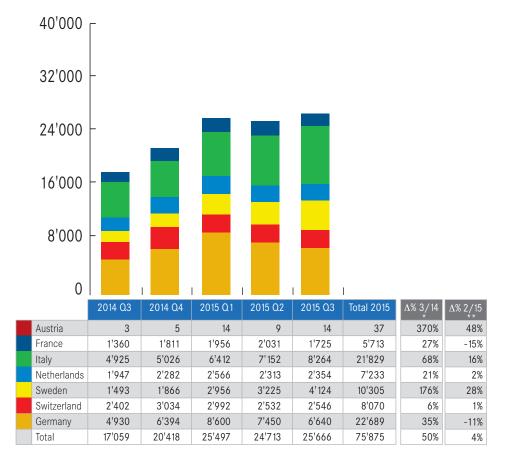


3. Exchange turnover

Investment Products in Mio. EUR



Leverage Products in Mio. EUR



Source: Country Associations, Derivative Partners

Field indicates per cent change between Q3/2015 and equivalent last year quarter Q3/2014.

** Field indicates per cent change between reporting quarter Q3/2015 and previous quarter Q2/2015.

* Field indicates per cent change between Q3/2015 and equivalent last year quarter Q3/2014.

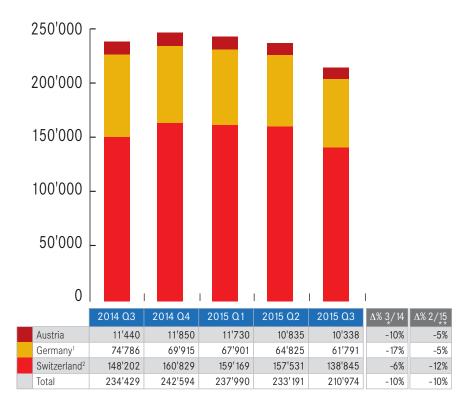
** Field indicates per cent change between reporting quarter Q3/2015 and previous quarter Q2/2015.

*

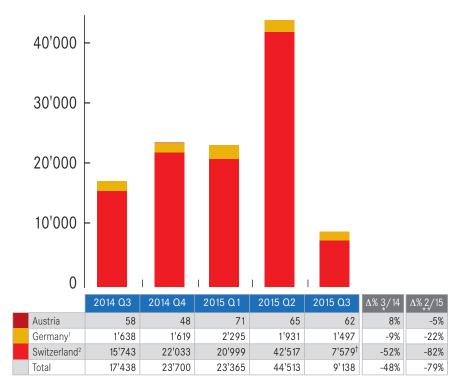


4. Outstanding volume

Investment Products in Mio. EUR



Leverage Products in Mio. EUR



Source: Country Associations, Derivative Partners

¹ The German figures are sourced in from the 16 issuers assembled under the roof of Deutsche Derivate Verband (DDV) and entail assets from the sales of listed note-based structured retail products to customers based in Germany. The 16 issuers cover more than 90% of the German market in these products.

² The Swiss figures are sourced in from the Swiss National Bank and represent all assets in listed note-based structured retail products held in Swiss depots of issuers domiciled in Switzerland. The figures include therefore, to a small extent, also assets from product sales of these issuers outside Switzerland.

* Field indicates per cent change between Q3/2015 and equivalent last year quarter Q3/2014.

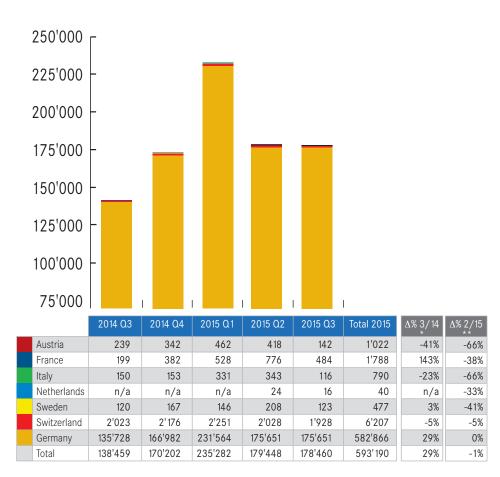
** Field indicates per cent change between reporting quarter Q3/2015 and previous quarter Q2/2015.

- * Field indicates per cent change between Q3/2015 and equivalent last year quarter Q3/2014.
- ** Field indicates per cent change between reporting quarter Q3/2015 and previous quarter Q2/2015.
- † As a result of the significant deviation from the previous report, the accurateness of the numbers is currently being investigated by the Swiss National Bank.



5. Number of new listings on exchange

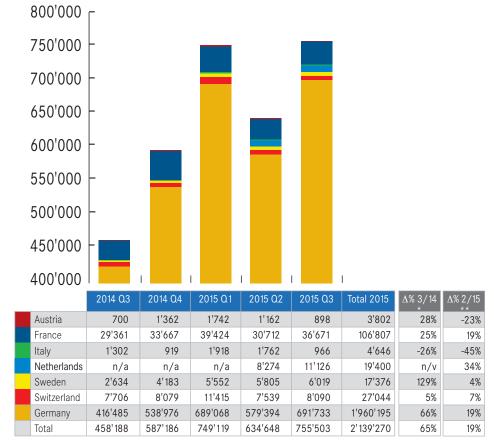
Investment Products



Field indicates per cent change between Q3/2015 and equivalent last year quarter Q3/2014.

** Field indicates per cent change between reporting quarter Q3/2015 and previous quarter Q122015.

Leverage Products



Source: Country Associations, Derivative Partners

* Field indicates per cent change between Q3/2015 and equivalent last year quarter Q3/2014.

** Field indicates per cent change between reporting quarter Q3/2015 and previous quarter Q2/2015.

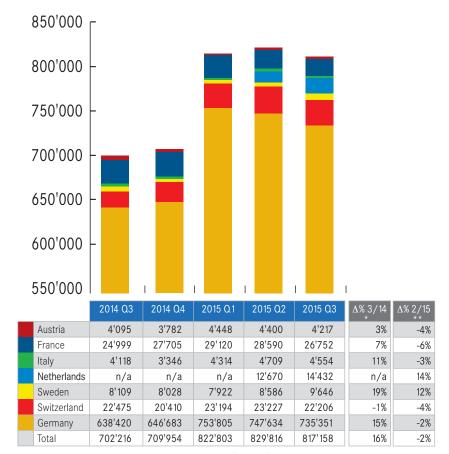
*



6. Number of exchange listed products

600'000 550'000 500'000 450'000 400'000 350'000 2014 Q3 2014 Q4 2015 Q1 2015 Q2 2015 Q3 Δ% 3/14 Δ% 2/15 Austria 2'232 2'169 1'995 2'048 1'992 -3% -8% France 1'250 1'569 1'400 1'532 1'496 20% -2% Italy 994 866 1'063 1'250 1'226 23% -2% Netherlands n/a n/a 170 177 4% n/a n/a 4'776 5'037 Sweden 4'518 4'651 4'947 11% 2% 0% Switzerland 11'422 11'579 12'140 11'981 12'019 5% 472'521 474'765 3% Germany 540'990 557'551 573'275 21% 492'753 495'422 562'601 579'600 595'225 21% 3% Total

Leverage Products



Source: Country Associations, Derivative Partners

* Field indicates per cent change between Q3/2015 and equivalent last year quarter Q3/2014.

** Field indicates per cent change between reporting quarter Q3/2015 and previous quarter Q2/2015.

* Field indicates per cent change between Q3/2015 and equivalent last year quarter Q3/2014.

** Field indicates per cent change between reporting quarter Q3/2015 and previous quarter Q2/2015.

Investment Products



7. Appendix

Data sources

EUSIPA Members Derivative Partners AG Key date is 30th September 2015. The exchange rates for CHF/EUR and SEK/EUR are defined at the last trading day of each guarter.

Contact

Thomas Wulf | Secretary General EUSIPA - European Structured Investment Products Association Bastion Tower Level 20 5, Place du Champ de Mars 1050 Brussels | Belgium Phone: +32 2 550 34 15 Mobile: +32 475 25 15 99 wulf@eusipa.org www.eusipa.org

The data is collected by Derivative Partners AG.

Patrick Walther | Managing Director Derivative Partners AG

Splügenstrasse 10 8002 Zurich | Switzerland Tel.: 0041 43 305 00 55 Fax: 0041 43 305 05 31 patrick.walther@derivativepartners.com

Disclaimer

EUSIPA, the country associations and Derivative Partners do not guarantee the accuracy of this document. We hereby authorize reprints of and quotes with attributions from this document.

Further information about Structured Investment Products is provided by the country associations on their websites:

Austria Zertifikate Forum Austria (ZFA) www.zertifikateforum.at

France

Association Française des Produits Dérivés de Bourse (AFPDB) www.afpdb.fr



française des produits dérivés de Bourse

association

Deutscher Derivate Verhan

Germany

Deutscher Derivate Verband (DDV) www.derivateverband.de

Italy

Associazione Italiana Certificati e prodotti di Investimento (ACEPI) www.acepi.it

Netherlands

Netherlands Structured Investment Products Association (NEDSIPA) **Nedsipa** www.nedsipa.nl

Sweden

Swedish exchange-traded investment products association (SETIPA) www.setipa.se



Switzerland

Swiss Structured Products Association (SSPA) www.svsp-verband.ch

